
Airman Certification Standards

What's New and What's Next?

Presented to: Applicants, Instructors, Evaluators

By: Federal Aviation Administration

Date: Spring/Summer 2017



Overview – ACS Changes



- Recap what, why, who?
- What's new in 2017?
 - Private Pilot Airplane revised
 - Instrument Airplane rating revised
 - Commercial Pilot Airplane new
 - Modification of Slow Flight/Stall Tasks
- How do I use the ACS?
- What's next?
- Resources

Recap - What is the ACS?

Airman Certification Standards

- "Enhanced" version of the Practical Test
 Standards (PTS) ACS replaces the PTS
- Adds task-specific knowledge and risk management elements to each PTS Area of Operation/Task
- Result:
 - Integrated presentation of specific knowledge, risk management, and skill elements for each Task
 - Single source set of standards for both knowledge exam and the practical test





Recap – What is the ACS?

Definition & integration of elements = comprehensive standard

Aeronautical knowledge

Task	Task A. Steep Turns
References	FAA-H-8083-2, FAA-H-8083-3; POH/AFM
Objective	To determine that the applicant exhibits satisfactory knowledge, risk management, and skills associated with steep turns.

Knowledge	The applicant demonstrates understanding of:
PA.V.A.K1	Purpose of steep turns.
PA.V.A.K2	Aerodynamics associated with steep turns, to include:
PA.V.A.K2a	a. Coordinated and uncoordinated flight
PA.V.A.K2b	b. Overbanking tendencies
PA.V.A.K2c	c. Maneuvering speed, including impact of weight changes
PA.V.A.K2d	d. Accelerated stalls
PA.V.A.K2e	e. Rate and radius of turn
PA.V.A.K3	Altitude control at various airspeeds.

Know

Aeronautical decision-making and special emphasis

Risk Management	The applicant demonstrates the ability to identify, assess and mitigate risks, encompassing:
PA.V.A.R1	Failure to divide attention between airplane control and orientation.
PA.V.A.R2	Collision hazards, to include aircraft, terrain, obstacles and wires.
PA.V.A.R3	Low altitude maneuvering/stall/spin.
PA.V.A.R4	Distractions, loss of situational awareness, and/or improper Task management.
PA.V.A.R5	Failure to maintain coordinated flight.

Consider

PTS-based flight proficiency

Skills	The applicant demonstrates the ability to:
PA.V.A.S1	Clear the area.
PA.V.A.S2	Establish the manufacturer's recommended airspeed or, if not stated, a safe airspeed not to exceed V _A .
PA.V.A.S3	Roll into a coordinated 360° steep turn with approximately a 45° bank.
PA.V.A.S4	Perform the Task in the opposite direction
PA.V.A.S5	Maintain the entry altitude ±100 feet, airspeed ±10 knots, bank and ±5°; and roll out on the entry heading, ±10°.

Do



Recap – What is the ACS?

I. Preflight Preparation

Task	Task D. Cross-Country Flight Planning
References	14 CFR part 91; FAA-H-8083-2, FAA-H-8083-25; Navigation Charts; Chart Supplements AIM; NOTAMs
Objective	To determine that the applicant exhibits satisfactory knowledge, risk management, and skills associated with cross-country flights and VFR flight planning.
Knowledge	The applicant demonstrates understanding of:
PA.I.D.K1	Route planning, to include consideration of special use airspace and selection of appropriate navigation/communication systems and facilities.
PA.I.D.K2	Altitude selection accounting for terrain and obstacles, glide distance of aircraft, VFR cruising altitudes, and the effect of wind.
PA.I.D.K3	Calculating:
PA.I.D.K3a	Time, climb and descent rates, course, distance, heading, true airspeed, and groundspeed
PA.I.D.K3b	b. Estimated time of arrival to include conversion to universal coordinated time (UTC)
PA.I.D.K3c	c. Fuel requirements, to include reserve
PA.I.D.K4	Elements of a VFR flight plan.
PA.I.D.K5	Procedures for activating and closing a VFR flight plan.
Risk Management	The applicant demonstrates the ability to identify, assess and mitigate risks, encompassing:
PA.I.D.R1	Pilot.
PA.I.D.R2	Aircraft.
PA.I.D.R3	Environment (e.g., weather, airports, airspace, terrain, obstacles).
PA.I.D.R4	External pressures.
PA.I.D.R5	Limitations of air traffic control (ATC) services.
PA.I.D.R6	Improper fuel planning.
Skills	The applicant demonstrates the ability to:
PA.I.D.S1	Prepare, present and explain a cross-country flight plan assigned by the evaluator including a risk analysis based on real-time weather, to the first fuel stop.
PA.I.D.S2	Apply pertinent information from appropriate and current aeronautical charts, chart supplements; NOTAMs relative to airport, runway and taxiway closures; and other flight publications.
PA.I.D.S3	Create a navigation log and simulate filing a VFR flight plan.

ACS coding system

The ACS assigns a unique code to each element of knowledge, risk management, & skill

PA = Private Pilot Airplane (applicable ACS)

I = Preflight Preparation (*Area of Operation*)

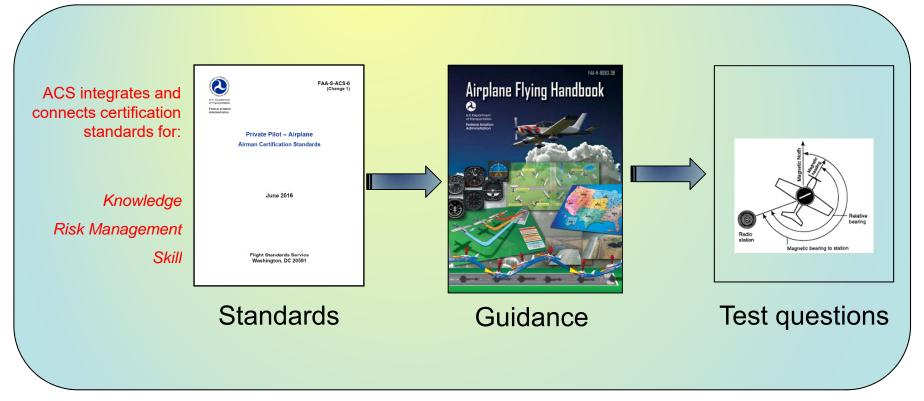
D = Cross-Country Flight Planning (*Task*)

K4 = Elements of a
VFR Flight Plan
(Task Element)



What is the ACS?

ACS is the single-source set of standards for knowledge test & practical test.



ACS coding connects standards to guidance and test questions.



Recap - Why change?

- ACS started in 2011 as a way to fix knowledge testing.
- FAA and industry partners determined the need for a systematic approach that would:
 - Provide clear standards for aeronautical knowledge
 - List specific behaviors for risk management and ADM
 - Consolidate overlapping tasks in the PTS
 - Tie the many "special emphasis" items to knowledge and skill
 - Connect the standards for knowledge, risk management, and skill to guidance (H-series handbooks), to knowledge test questions, and the practical test



Recap - Who created the ACS?

ACS arises from extensive FAA/industry collaboration



Industry-led development – the ACS has been developed, refined, and tested through three consecutive aviation training industry groups with diverse representation.

Public comment - the FAA established several dockets for the industry groups to receive public comments on the ACS.

Prototyping - the FAA and its industry partners conducted ACS prototype activities to test and refine the ACS for private pilot (airplane) and instrument rating (airplane).



June 2017:

- First version of ACS for Commercial Pilot Airplane
- Updates to ACS for Private Pilot Airplane certificate and Instrument-Airplane Rating that will:
 - Incorporate corrections and changes suggested by stakeholders
 - Streamline presentation by consolidating certain task elements
 - Standardize phrasing and sequence of certain task elements
- Modifications to Slow Flight and Stalls Area of Operation in Private and Commercial Airplane ACS.
- The FAA will publish all three of these documents to the FAA website's Airman Testing web page with an effective date of June 12, 2017.





Private Pilot Airplane ACS

June 2016

Task	Task A. Steep Turns
References	FAA-H-8083-2, FAA-H-8083-3; POH/AFM
Objective	To determine that the applicant exhibits satisfactory knowledge, risk management, and skills associated with steep turns.
Knowledge	The applicant demonstrates understanding of:
PA.V.A.K1	Coordinated flight.
PA.V.A.K2	Attitude control at various airspeeds.
PA.V.A.K3	Maneuvering speed, including changes in weight.
PA.V.A.K4	Controlling rate and radius of turn.
PA.V.A.K5	Accelerated stalls.
PA.V.A.K6	Overbanking tendencies.
PA.V.A.K7	7. Use of trim in a turn.
PA.V.A.K8	Aerodynamics associated with steep turns.
PA.V.A.K9	Aerobatic requirements and limitations.

Risk	The applicant demonstrates the ability to identify, assess and mitigate risks,
Management	encompassing:
PA.V.A.R1	Dividing attention between airplane control and orientation.
PA.V.A.R2	Task management.
PA.V.A.R3	Energy management.
PA.V.A.R4	Stall/spin awareness.
PA.V.A.R5	Situational awareness.
PA.V.A.R6	Collision avoidance, scanning, obstacle and wire strike avoidance.
PA.V.A.R7	Importance of coordinated flight.

Skills	The applicant demonstrates the ability to:
PA.V.A.S1	Establish the manufacturer's recommended airspeed or if one is not stated, a safe airspeed not to exceed V _A .
PA.V.A.S2	Roll into a coordinated 360° steep turn with a 45° bank.
PA.V.A.S3	Perform the task in the opposite direction, as specified by the evaluator.
PA.V.A.S4	 Maintain the entry altitude ±100 feet, airspeed ±10 knots, bank and ±5°; and roll out on the entry heading. ±10°.

June 2017

Task	Task A. Steep Turns
References	FAA-H-8083-2, FAA-H-8083-3; POH/AFM
Objective	To determine that the applicant exhibits satisfactory knowledge, risk management, and skills associated with steep turns.
Knowledge	The applicant demonstrates understanding of:
PA.V.A.K1	Purpose of steep turns.
PA.V.A.K2	Aero dynamics associated with steep turns, to include:
PA.V.A.K2a	a. Coordinated and uncoordinated flight
PA.V.A.K2b	b. Overbankingtendencies
PA.V.A.K2c	 Maneuvering speed, including impact of weight changes
PA.V.A.K2d	d. Accelerated stalls
PA.V.A.K2e	e. Rate and radius of turn
PA.V.A.K3	Altitude control at various airspeeds.

Risk Management	The applicant demonstrates the ability to identify, assess and mitigate risks, encompassing:
PA.V.A.R1	Failure to divide attention between airplane control and orientation.
PA.V.A.R2	Collision hazards, to include aircraft, terrain, obstacles and wires.
PA.V.A.R3	Low altitude maneuvering/stall/spin.
PA.V.A.R4	Distractions, loss of situational awareness, and/or improper Task management.
PA.V.A.R5	Failure to maintain coordinated flight.

Skills	The applicant demonstrates the ability to:
PA.V.A.S1	Clear the area.
PA.V.A.S2	Establish the manufacturer's recommended airspeed or, if not stated, a safe airspeed not to exceed V _A .
PA.V.A.S3	Roll into a coordinated 360° steep turn with approximately a 45° bank.
PA.V.A.S4	Perform the Task in the opposite direction
PA.V.A.S5	Maintain the entry altitude ±100 feet, airs peed ±10 knots, bank and ±5°; and roll out on the entry heading, ±10°.



Instrument Airplane Rating ACS

June 2016

ask	Task B. Holding Procedures
eferences	14 CFR parts 61, 91; FAA-H-8083-15; AIM
bjective	To determine the applicant exhibits satisfactory knowledge, risk management, and skills

	i de la companya de
Knowledge	The applicant demonstrates understanding of:
IR.III.B.K1	The purpose of holding.
IR.III.B.K2	Reporting criteria associated with holding patterns.
IR.III.B.K3	Recommended entry procedures and holding speeds.
IR.III.B.K4	The reporting criteria associated with minimum and emergency fuel.
IR.III.B.K5	Applying wind corrections to the holding pattern.
IR.III.B.K6	Using the autopilot (if equipped) for holding.
Risk	
Management	The applicant demonstrates the ability to identify, assess and mitigate risks, encompassing:
ID III D D4	4. First second if accions due reputisiented arrest forther placement (FFO) times

Risk Management	The applicant demonstrates the ability to identify, assess and mitigate risks, encompassing:
IR.III.B.R1	 Fuel reserves if assigned an unanticipated expect further clearance (EFC) time.
IR.III.B.R2	Scenarios and circumstances associated with declaring minimum or emergency fuel.
IR.III.B.R3	Scenarios that could lead to holding.
IR.III.B.R4	Deteriorating weather while in holding or at the destination.
IR.III.B.R5	Improper holding entry.
IR.III.B.R6	Improper wind correction while holding.
IR.III.B.R7	Failure to maintain the proper holding airspeed.
IR.III.B.R8	Improper management of the navigation system or automation while holding.

Skills	The applicant demonstrates the ability to:
IR.III.B.S1	Update fuel reserve calculations based on expect further clearance times.
IR.III.B.S2	 Maintain the airspeed within ±10 knots; altitude within ±100 feet; headings within ±10°; and track a selected course, radial or bearing within ¾-scale deflection of the CDI.
IR.III.B.S3	Use appropriate navigation displays, as supplementary devices, to maintain prescribed ground track.
IR.III.B.S4	 Use proper wind correction procedures to maintain the desired pattern and to arrive over the fix as close as possible to a specified time.
IR.III.B.S5	Comply with restrictions, if applicable, associated with the holding pattern.
IR.III.B.S6	Set appropriate power settings for fuel conservation.
IR.III.B.S7	 Change to the holding airspeed appropriate for the altitude or aircraft when 3 minutes or less from, but prior to arriving at, the holding fix.
IR.III.B.S8	Explain and use an entry procedure that ensures the aircraft remains within the holding pattern airspace for a standard, nonstandard, published, or non-published holding pattern.
IR.III.B.S9	9. Recognize arrival at the holding fix and initiate a prompt entry into the holding pattern.
IR.III.B.S10	10. Comply with ATC reporting requirements.
IR.III.B.S11	Use the proper timing criteria, where applicable, as required by altitude or ATC instructions and comply with pattern leg lengths when a leg length is specified.

June 2017

Task	B. Holding Procedures
References	14 CFR parts 61, 91; FAA-H-8083-15, FAA-H-8083-16; AIM
Objective	To determine the applicant exhibits satisfactory knowledge, risk management, and skills associated with holding procedures.
Knowledge	The applicant demonstrates understanding of:
IR.III.B.K1	Elements related to holding procedures, including reporting criteria, appropriate speeds, and recommended entry procedures.

Risk Management	The applicant demonstrates the ability to identify, assess and mitigate risks, encompassing:
IR.III.B.R1	Recalculating fuel reserves if assigned an unanticipated expect further clearance (EFC) time.
IR.III.B.R2	Scenarios and circumstances that could result in minimum fuel or the need to declare an emergency.
IR.III.B.R3	Scenarios that could lead to holding, including deteriorating weather at the planned destination.
IR.III.B.R4	Improper holding entry and improper wind correction while holding.

Skills	The applicant demonstrates the ability to:
IR.III.B.S1	Explain and use an entry procedure that ensures the aircraft remains within the holding pattern airspace for a standard, nonstandard, published, or non-published holding pattern.
IR.III.B.S2	Change to the holding airspeed appropriate for the altitude or aircraft when 3 minutes or less from, but prior to arriving at, the holding fix and set appropriate power as needed for fuel conservation.
IR.III.B.S3	Recognize arrival at the holding fix and promptly initiate entry into the holding pattern.
IR.III.B.S4	Maintain airspeed within ±10 knots; altitude within ±100 feet; headings within ±10°; and track a selected course, radial or bearing within %-scale deflection of the CDI.
IR.III.B.S5	Use proper wind correction procedures to maintain the desired pattern and to arrive over the fix as close as possible to a specified time and maintain pattern leg lengths when specified.
IR.III.B.S6	Use MFD and other graphical navigation displays, if installed, to monitor position in relation to the desired flightpath during holding.
IR.III.B.S7	Comply with ATC reporting requirements and restrictions associated with the holding pattern.
IR.III.B.S8	Demonstrate SRM.



Commercial Airplane ACS

V. Performance and Ground Reference Maneuvers

Task Task C. Chandelles (ASEL, ASES) References FAA-H-8083-2, FAA-H-8083-3; POH/AFM To determine that the applicant exhibits satisfactory knowledge, risk management, associated with chandelles. Knowledge The applicant demonstrates understanding of: CA.V.C.K1 Purpose of chandelles. CA.V.C.K2 Aerodynamics associated with chandelles, to include: CA.V.C.K2a a. Coordinated and uncoordinated flight CA.V.C.K2b b. Overbanking tendencies CA.V.C.K2c c. Maneuvering speed, including impact of weight changes CA.V.C.K2d d. Accelerated stalls CA.V.C.K3 Positioning of flaps and gear for maximum performance climb. CA.V.C.K4 Proper pitch control required for continually decreasing airspeed. Risk Management CA.V.C.R1 Failure to divide attention between airplane control and orientation. CA.V.C.R2 Collision hazards, to include aircraft, terrain, obstacles, and wires. Low altitude maneuvering/stall/spin.	and skills
Objective To determine that the applicant exhibits satisfactory knowledge, risk management, a associated with chandelles. Knowledge The applicant demonstrates understanding of: CA.V.C.K1 Purpose of chandelles. CA.V.C.K2 Aerodynamics associated with chandelles, to include: CA.V.C.K2a a. Coordinated and uncoordinated flight CA.V.C.K2b b. Overbanking tendencies CA.V.C.K2c c. Maneuvering speed, including impact of weight changes CA.V.C.K2d d. Accelerated stalls CA.V.C.K3 Positioning of flaps and gear for maximum performance climb. CA.V.C.K4 Proper pitch control required for continually decreasing airspeed. Risk Management The applicant demonstrates the ability to identify, assess and mitigate risks, encom. CA.V.C.R1 Failure to divide attention between airplane control and orientation. CA.V.C.R2 Collision hazards, to include aircraft, terrain, obstacles, and wires.	and skills
Accelerated stalls	and skills
CA.V.C.K1 Purpose of chandelles. CA.V.C.K2 Aerodynamics associated with chandelles, to include: CA.V.C.K2a a. Coordinated and uncoordinated flight CA.V.C.K2b b. Overbanking tendencies CA.V.C.K2c c. Maneuvering speed, including impact of weight changes CA.V.C.K2d d. Accelerated stalls CA.V.C.K3 Positioning of flaps and gear for maximum performance climb. CA.V.C.K4 Proper pitch control required for continually decreasing airspeed. Risk Management CA.V.C.R1 Failure to divide attention between airplane control and orientation. CA.V.C.R2 Collision hazards, to include aircraft, terrain, obstacles, and wires.	
CA.V.C.K2 Aerodynamics associated with chandelles, to include: CA.V.C.K2a a. Coordinated and uncoordinated flight CA.V.C.K2b b. Overbanking tendencies CA.V.C.K2c c. Maneuvering speed, including impact of weight changes CA.V.C.K2d d. Accelerated stalls CA.V.C.K3 Positioning of flaps and gear for maximum performance climb. CA.V.C.K4 Proper pitch control required for continually decreasing airspeed. Risk Management CA.V.C.R1 Failure to divide attention between airplane control and orientation. CA.V.C.R2 Collision hazards, to include aircraft, terrain, obstacles, and wires.	
CA.V.C.K2a a. Coordinated and uncoordinated flight CA.V.C.K2b b. Overbanking tendencies CA.V.C.K2c c. Maneuvering speed, including impact of weight changes CA.V.C.K2d d. Accelerated stalls CA.V.C.K3 Positioning of flaps and gear for maximum performance climb. CA.V.C.K4 Proper pitch control required for continually decreasing airspeed. Risk Management CA.V.C.R1 Failure to divide attention between airplane control and orientation. CA.V.C.R2 Collision hazards, to include aircraft, terrain, obstacles, and wires.	
CA.V.C.K2b b. Overbanking tendencies CA.V.C.K2c c. Maneuvering speed, including impact of weight changes CA.V.C.K2d d. Accelerated stalls CA.V.C.K3 Positioning of flaps and gear for maximum performance climb. CA.V.C.K4 Proper pitch control required for continually decreasing airspeed. Risk Management CA.V.C.R1 Failure to divide attention between airplane control and orientation. CA.V.C.R2 Collision hazards, to include aircraft, terrain, obstacles, and wires.	
CA.V.C.K2c c. Maneuvering speed, including impact of weight changes CA.V.C.K2d d. Accelerated stalls CA.V.C.K3 Positioning of flaps and gear for maximum performance climb. CA.V.C.K4 Proper pitch control required for continually decreasing airspeed. Risk Management CA.V.C.R1 Failure to divide attention between airplane control and orientation. CA.V.C.R2 Collision hazards, to include aircraft, terrain, obstacles, and wires.	
CA.V.C.K2d d. Accelerated stalls CA.V.C.K3 Positioning of flaps and gear for maximum performance climb. CA.V.C.K4 Proper pitch control required for continually decreasing airspeed. Risk Management CA.V.C.R1 Failure to divide attention between airplane control and orientation. CA.V.C.R2 Collision hazards, to include aircraft, terrain, obstacles, and wires.	
CA.V.C.K3 Positioning of flaps and gear for maximum performance climb. CA.V.C.K4 Proper pitch control required for continually decreasing airspeed. Risk Management CA.V.C.R1 Failure to divide attention between airplane control and orientation. CA.V.C.R2 Collision hazards, to include aircraft, terrain, obstacles, and wires.	
CA.V.C.K4 Proper pitch control required for continually decreasing airspeed. Risk Management CA.V.C.R1 Failure to divide attention between airplane control and orientation. CA.V.C.R2 Collision hazards, to include aircraft, terrain, obstacles, and wires.	
Risk Management CA.V.C.R1 Failure to divide attention between airplane control and orientation. CA.V.C.R2 Collision hazards, to include aircraft, terrain, obstacles, and wires.	
Management CA.V.C.R1 Failure to divide attention between airplane control and orientation. CA.V.C.R2 Collision hazards, to include aircraft, terrain, obstacles, and wires.	
CA.V.C.R2 Collision hazards, to include aircraft, terrain, obstacles, and wires.	passing:
CA.V.C.R3 Low altitude maneuvering/stall/spin.	
CA.V.C.R4 Distractions, loss of situational awareness, and/or improper task management.	
CA.V.C.R5 Failure to maintain coordinated flight.	
CA.V.C.R6 Failure to manage energy.	
CA.V.C.R7 Rate and radius of turn with confined area operations.	
Skills The applicant demonstrates the ability to:	
CA.V.C.S1 Clear the area.	
CA.V.C.S2 Select an altitude that will allow the maneuver to be performed no lower than 1,50 above ground level (AGL).	0 feet
CA.V.C.S3 Establish the appropriate entry configuration, power, and airspeed.	
CA.V.C.S4 Establish the angle of bank at approximately 30°.	
CA.V.C.S5 Simultaneously apply power and pitch to maintain a smooth, coordinated climbing either direction, to the 90° point, with a constant bank and continually decreasing.	
CA.V.C.S6 Begin a coordinated constant rate rollout from the 90° point to the 180° point main power and a constant pitch attitude.	
CA.V.C.S7 Complete rollout at the 100° point, ±10° just above a stall airspeed, and maintainin airspeed momentarily avoiding a stall.	ig that
CA.V.C.S8 Resume a straight-and-level flight with minimum loss of altitude.	

V. Performance and Ground Reference Maneuvers

	T
Task	Task D. Lazy Eights (ASEL, ASES)
References	FAA-H-8083-3
Objective	To determine that the applicant exhibits satisfactory knowledge, risk management, and skills associated with lazy eights.
Knowledge	The applicant demonstrates understanding of:
CA.V.D.K1	Purpose of lazy eights.
CA.V.D.K2	Aerodynamics associated with lazy eights, to include coordinated and uncoordinated flight.
CA.V.D.K3	Performance and airspeed limitations.
CA.V.D.K4	Phases of the lazy eight maneuver from entry to recovery.
Risk Management	The applicant demonstrates the ability to identify, assess and mitigate risks, encompassing:
CA.V.D.R1	Failure to divide attention between airplane control and orientation.
CA.V.D.R2	Collision hazards, to include aircraft, terrain, obstacles, and wires.
CA.V.D.R3	Low altitude maneuvering/stall/spin.
CA.V.D.R4	Distractions, loss of situational awareness, and/or improper task management.
CA.V.D.R5	Failure to maintain coordinated flight.
CA.V.D.R6	Failure to manage energy.
CA.V.D.R7	Accelerated stalls.
Skills	The applicant demonstrates the ability to:
CA.V.D.S1	Clear the area.
CA.V.D.S2	Select an altitude that will allow the maneuver to be performed no lower than 1,500 feet AGL.
CA.V.D.S3	Establish the recommended entry configuration, power, and airspeed.
CA.V.D.S4	Maintain coordinated flight throughout the maneuver.
CA.V.D.S5	Complete the maneuver in accordance with the following:
CA.V.D.S5a	a. Approximately 30° bank at the steepest point
CA.V.D.S5b	b. Constant change of pitch and roll rate and airspeed
CA.V.D.S5c	c. Altitude at 180° point, ±100 feet from entry altitude
CA.V.D.S5d	d. Airspeed at the 180° point, plus ±10 knots from entry airspeed
CA.V.D.S6	Continue the maneuver through the number of symmetrical loops specified, then resume straight-and-level flight.



Maneuvering During Slow Flight in an Airplane

Continuum of reducing aircraft speed and energy state of the aircraft:

Normal flight operations:

Slow flight - Operation at the bottom on the normal flight regime -- develops the notion that the stall warning device indicates an abnormal situation that needs to be addressed.

Abnormal flight operations:

Flight between the stall warning and the stall (up to the critical angle of attack). Part of stall prevention training is to respond to the warning and return to normal flight. Maneuvering flight in this area is not tested under the ACS.

Emergency flight operations:

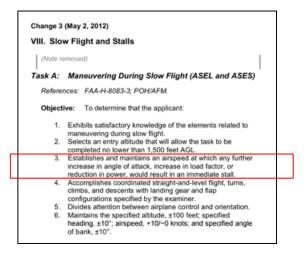
Full stall and recovery training includes slowing/loading to the break in the stall through the full recovery. The testing standard for stall recovery is appropriately separate from the slow flight standard.

Please see FAA-H-8083-3B - Airplane Flying Handbook Chapter 4 -

https://www.faa.gov/regulations_policies/handbooks_manuals/aviation/airplane_handbook/



Maneuvering During Slow Flight in an Airplane



Practical Test Standards

Task	Task A. Maneuvering During Slow Flight
References	FAA-H-8083-2, FAA-H-8083-3; POH/AFM
Objective	To determine that the applicant exhibits satisfactory knowledge, risk management, and skills associated with maneuvering during slow flight.
Knowledge	The applicant demonstrates understanding of:
PA.VII.A.K1	This maneuver as it applies to different phases of flight.
PA.VII.A.K2	The relationship between angle of attack (AOA), airspeed, load factor, aircraft configuration, aircraft weight, and aircraft attitude.
PA.VII.A.K3	3. The range and limitations of stall warning indicators (e.g.: aircraft buffet, stall hom, etc.)
PA.VII.A.K4	 The difference between AOA and aircraft attitude during all flight conditions and how it relates to aircraft performance.
PA.VII.A.K5	How environmental elements affect aircraft performance.
PA.VII.A.K6	The importance of the 1,500-foot AGL (ASEL/ASES) or 3,000-foot AGL (AMEL/AMES) minimum altitude.
Risk Management	The applicant demonstrates the ability to identify, assess and mitigate risks, encompassing:
PA.VII.A.R1	 The interplay of aerodynamic factors (angle of attack (AOA), airspeed, load factor, aircraft configuration, aircraft weight, and aircraft attitude).
PA.VII.A.R2	Range and limitations of stall warning indicators (e.g.: aircraft buffet, stall horn etc.).
PA.VII.A.R3	The effect of environmental elements on aircraft performance.
PA.VII.A.R4	 Collision avoidance, scanning, obstacle and wire strike avoidance.
PA.VII.A.R5	Failure to react appropriately to a stall warning.
PA.VII.A.R6	Failure to maintain coordinated flight during the maneuver.
PA.VII.A.R7	Failure to manage pitch attitude and power to avoid a stall warning or a stall.
Skills	The applicant demonstrates the ability to:
PA.VII.A.S1	 Select an entry altitude that will allow the Task to be completed no lower than 1,500 fee AGL (ASEL, ASES) or 3,000 feet AGL (AMEL, AMES)
PA.VII.A.S2	Establish and maintain an airspeed, approximately 5-10 knots above the 1G stall speed at which the airplane is capable of maintaining controlled flight without activating a stall warning.
PA.VII.A.S3	 Accomplish coordinated straight-and-level flight, turns, climbs, and descents with landin gear and flap configurations specified by the evaluator without activating a stall warning
PA.VII.A.S4	Divide attention between airplane control, traffic avoidance and orientation.
PA.VII.A.S5	 Maintain the specified altitude, ±100 feet; specified heading, ±10°; airspeed +10/-0 knot and specified angle of bank, ±10° or as recommended by aircraft manufacturer to a safe

Private ACS - June 2016



Maneuvering During Slow Flight in an Airplane

VII. Slow Flight and Stalls

Task	Task A. Maneuvering During Slow Flight
References	FAA-H-8083-2, FAA-H-8083-3; POH/AFM
Objective	To determine that the applicant exhibits satisfactory knowledge, risk management, and skills associated with maneuvering during slow flight.
Knowledge	The applicant demonstrates understanding of:
PA.VII.A.K1	This maneuver as it applies to different phases of flight.
PA.VII.A.K2	The relationship between angle of attack (AOA), airspeed, load factor, aircraft configuration, aircraft weight, and aircraft attitude.
PA.VII.A.K3	The range and limitations of stall warning indicators (e.g.: aircraft buffet, stall horn, etc.).
PA.VII.A.K4	 The difference between AOA and aircraft attitude during all flight conditions and how it relates to aircraft performance.
PA.VII.A.K5	 How environmental elements affect aircraft performance.
PA.VII.A.K6	 The importance of the 1,500-foot AGL (ASEL/ASES) or 3,000-foot AGL (AMEL/AMES) minimum altitude.
Risk	The applicant demonstrates the ability to identify, assess and mitigate risks,
Management	encompassing:
PA.VII.A.R1	 The interplay of aerodynamic factors (angle of attack (AOA), airspeed, load factor, aircraft configuration, aircraft weight, and aircraft attitude).
PA.VII.A.R2	Range and limitations of stall warning indicators (e.g.: aircraft buffet, stall horn etc.).
PA.VII.A.R3	The effect of environmental elements on aircraft performance.
PA.VII.A.R4	 Collision avoidance, scanning, obstacle and wire strike avoidance.
PA.VII.A.R5	Failure to react appropriately to a stall warning.
PA.VII.A.R6	Failure to maintain coordinated flight during the maneuver.
PA.VII.A.R7	Failure to manage pitch attitude and power to avoid a stall warning or a stall.
Skills	The applicant demonstrates the ability to:
PA.VII.A.S1	Select an entry altitude that will allow the Task to be completed no lower than 1,500 feet AGL (ASEL ASES) or 3,000 feet AGL (AMEL AMES)
PA.VII.A.S2	 Establish and maintain an airspeed, approximately 5-10 knots above the 1G stall speed, at which the airplane is capable of maintaining controlled flight without activating a stall warning.
PA.VII.A.S3	Accomplish coordinated straight-and-level flight, turns, climbs, and descents with landing gear and flap configurations specified by the evaluator without activating a stall warning.
PA.VII.A.S4	Divide attention between airplane control, traffic avoidance and orientation.
PA.VII.A.S5	 Maintain the specified altitude, ±100 feet; specified heading, ±10°; airspeed +10/-0 knots and specified angle of bank, ±10° or as recommended by aircraft manufacturer to a safe maneuvering altitude.

Private ACS - June 2016

VII. Slow Flight and Stalls

Task	A. Maneuvering During Slow Flight
References	FAA-H-8083-2, FAA-H-8083-3; POH/AFM
Objective	To determine that the applicant exhibits satisfactory knowledge, risk management, and skills associated with maneuvering during slow flight.
	Note: See <u>Appendix 6</u> : Safety of Flight and <u>Appendix 7</u> : Aircraft, Equipment, and Operational Requirements & Limitations.
Knowledge	The applicant demonstrates understanding of:
PA.VII.A.K1	Aerodynamics associated with slow flight in various aircraft configurations, to include the relationship between angle of attack, airspeed, load factor, power setting, aircraft weight and center of gravity, aircraft attitude, and yaw effects.
Risk Management	The applicant demonstrates the ability to identify, assess and mitigate risks, encompassing:
PA.VII.A.R1	Inadvertent slow flight and flight with a stall warning, which could lead to loss of control.
PA.VII.A.R2	Range and limitations of stall warning indicators (e.g., aircraft buffet, stall horn, etc.).
PA.VII.A.R3	Failure to maintain coordinated flight.
PA.VII.A.R4	Effect of environmental elements on aircraft performance. (e.g., turbulence, microbursts, and high density altitude).
PA.VII.A.R5	Collision hazards, to include aircraft, terrain, obstacles, and wires.
PA.VII.A.R6	Distractions, loss of situational awareness, and/or improper task management.
Skills	The applicant demonstrates the ability to:
PA.VII.A.S1	Clear the area.
PA.VII.A.S2	Select an entry altitude that will allow the Task to be completed no lower than 1,500 feet AGL (ASEL, ASES) or 3,000 feet AGL (AMEL, AMES).
PA.VII.A.S3	Establish and maintain an airspeed at which any further increase in angle of attack, increase in load factor, or reduction in power, would result in a stall warning (e.g., aircraft buffet, stall horn, etc.).
PA.VII.A.S4	Accomplish coordinated straight-and-level flight, turns, climbs, and descents with landing gear and flap configurations specified by the evaluator without a stall warning (e.g., aircraft buffet, stall horn, etc.).
PA.VII.A.S5	Maintain the specified altitude, ±100 feet; specified heading, ±10°; airspeed +10/-0 knots; and specified angle of bank, ±10°.

Private ACS - June 2017

- With the primary focus on understanding aerodynamics associated with flying slow in different phases of flight, there is now only one knowledge element for slow flight.
- The FAA refined and consolidated the risk management elements in the ACS.
- The FAA modified the phrasing of the skill element as follows: Establish and maintain an airspeed at which any further increase in angle of attack, increase in load factor, or reduction in power, would result in a stall warning (e.g., aircraft buffet, stall horn, etc.).



Modifications to Stall Tasks

VII. Slow Flight and Stalls

Task B. Power-Off Stalls
FAA-H-8083-2, FAA-H-8083-3; AC 61-67; POH/AFM
To determine that the applicant exhibits satisfactory knowledge, risk management, and skills associated with power-off stalls.
The applicant demonstrates understanding of:
 The importance of the 1,500-foot AGL (ASEL/ASES) or 3,000-foot AGL (AMEL/AMES) minimum altitude.
How the maneuver relates to a normal flight.
The components of a stabilized descent.
Approach to stall indications.
5. Full stall indications.
6. Which aircraft inputs are required to meet heading or bank angle requirements.
7. The stall recovery procedure.
 The importance of establishing the correct aircraft configuration during the recovery process and the consequences of failing to do so.
 Aerodynamics associated with stalls and spins in various aircraft configurations and attitudes.
10. The circumstances that can lead to an inadvertent stall or spin.
The applicant demonstrates the ability to identify, assess and mitigate risks, encompassing:
 The interplay of aerodynamic factors (angle of attack (AOA), airspeed, load factor, aircraft configuration, aircraft weight, and aircraft attitude.)
2. The range and limitations of stall warning indicators (e.g.: aircraft buffet, stall horn, etc.).
The effect of environmental elements on aircraft performance.
 Required actions for aircraft maximum performance and the consequences of failing to do so.
Collision avoidance, scanning, obstacle and wire strike avoidance.
Failure to follow the stall recovery procedure.
7. Failure to maintain coordinated flight during the maneuver.
Secondary stalls.
Inadvertent stall or spin.
The applicant demonstrates the ability to:
 Select an entry altitude that will allow the Task to be completed no lower than 1,500 feet AGL (ASEL, ASES) or 3,000 feet AGL (AMEL, AMES).
Establish a stabilized descent in the approach or landing configuration, as specified by the evaluator.
Transition smoothly from the approach or landing attitude to a pitch attitude that will induce a stall.
 Maintain a specified heading, ±10°, if in straight flight, and maintain a specified angle of bank not to exceed 20°, ±10° if in turning flight, while inducing the stall or as recommended by the aircraft manufacturer to a safe maneuvering altitude.
 Recognize and recover promptly after a full stall has occurred.
Retract the flaps to the recommended setting; retract the landing gear, if retractable, after a positive rate of climb is established.
 Execute a stall recovery in accordance with procedures set forth in the AFM/POH.
 Accelerate to V_X or V_Y speed before the final flap retraction and return to the altitude, heading and airspeed specified by the examiner.

Private ACS - June 2016

VII. Slow Flight and Stalls

Task	B. Power-Off Stalls
References	FAA-H-8083-2, FAA-H-8083-3; AC 61-67; POH/AFM
Objective	To determine that the applicant exhibits satisfactory knowledge, risk management, and skills associated with power-off stalls.
	Note: See Appendix 7: Aircraft, Equipment, and Operational Requirements & Limitations.
Knowledge	The applicant demonstrates understanding of:
PA.VII.B.K1	Aerodynamics associated with stalls in various aircraft configurations, to include the relationship between angle of attack, airspeed, load factor, power setting, aircraft weight and center of gravity, aircraft attitude, and yaw effects.
PA.VII.B.K2	Stall characteristics (i.e., airplane design) and impending stall and full stall indications (i.e., how to recognize by sight, sound, or feel).
PA.VII.B.K3	Factors and situations that can lead to a power-off stall and actions that can be taken to prevent it.
PA.VII.B.K4	Fundamentals of stall recovery.
Risk Management	The applicant demonstrates the ability to identify, assess and mitigate risks, encompassing:
PA.VII.B.R1	Factors and situations that could lead to inadvertent power-off stall, spin, and loss of control.
PA.VII.B.R2	Range and limitations of stall warning indicators (e.g., aircraft buffet, stall horn, etc.).
PA.VII.B.R3	Failure to recognize and recover at the stall warning during normal operations.
PA.VII.B.R4	Improper stall recovery procedure.
PA.VII.B.R5	Secondary stalls, accelerated stalls, and cross-control stalls.
PA.VII.B.R6	Effect of environmental elements on aircraft performance related to power-off stalls (e.g., turbulence, microbursts, and high density altitude).
PA.VII.B.R7	Collision hazards, to include aircraft, terrain, obstacles, and wires.
PA.VII.B.R8	Distractions, loss of situational awareness, and/or improper task management.
Skills	The applicant demonstrates the ability to:
PA.VII.B.S1	Clear the area.
PA.VII.B.S2	Select an entry altitude that will allow the Task to be completed no lower than 1,500 feet AGL (ASEL, ASES) or 3,000 feet AGL (AMEL, AMES).
PA.VII.B.S3	Configure the airplane in the approach or landing configuration, as specified by the evaluator, and maintain coordinated flight throughout the maneuver.
PA.VII.B.S4	Establish a stabilized descent.
PA.VII.B.S5	Transition smoothly from the approach or landing attitude to a pitch attitude that will induce stall.
PA.VII.B.S6	Maintain a specified heading, ±10 if in straight flight; maintain a specified angle of bank not exceed 20° +10° if in turning flight, while inducing the stall
PA.VII.B.S7	Acknowledge cues of the impending stall and then recover promptly after a full stall has occurred.
PA.VII.B.S8	Execute a stall recovery in accordance with procedures set forth in the POH/AFM.
PA.VII.B.S9	Retract the flaps to the recommended setting; retract the landing gear, if retractable, after a positive rate of climb is established.
PA.VII.B.S10	Accelerate to V_X or V_Y speed before the final flap retraction; return to the altitude, heading, and airspeed specified by the evaluator.

Private ACS - June 2017



Commercial Pilot ACS - Stall Tasks

VII. Slow Flight and Stalls

References FAA-H-8083-2, FAA-H-8083-3; AC 61-67; POH/AFM Objective To determine that the applicant exhibits satisfactory knowledge, risk management, and skills associated with power-off stalls. Knowledge The applicant demonstrates understanding of: Aerodynamics associated with stalls in various aircraft configurations and attitudes, to include the relationship between angle of attack, airspeed, load factor, power setting, aircraft cutting aircraft configurations and attitudes, to include the relationship between angle of attack, airspeed, load factor, power setting, aircraft cutting, and yaw effects. CA VII.B.K2 Stall characteristics (i.e., airplane design) and impending stall and full stall indications (i.e., how to recognize by sight, sound, and feel). Factors and situations that can lead to a power-off stall and actions that can be taken to prevent it. CA VII.B.K4 Fundamentals of stall recovery. Risk Management CA VII.B.R3 Factors and situations that could lead to an inadvertent power-off stall, spin, and loss of control. CA VII.B.R3 Fallure to recognize and recover at the stall warning during normal operations. CA VII.B.R3 Fallure to recognize and recover at the stall warning during normal operations. CA VII.B.R3 Felfect of environmental elements on aircraft performance related to power-off stalls (e.g., utrubulence, microbursts, and high density altitude). CA VII.B.R3 Ca VII.B.R3 Cillision hazards, to include aircraft, terrain, obstacles, and wires. CA VII.B.R3 Cillision hazards, to include aircraft, terrain, obstacles, and wires. CA VII.B.R3 Ca VI	Task	Task B. Power-Off Stalls
Objective Knowledge To determine that the applicant exhibits satisfactory knowledge, risk management, and skills associated with power-off stalls. The applicant demonstrates understanding of: Aerodynamics associated with stalls in various aircraft configurations and attitudes, to include the relationship between angle of attack, airspeed, load factor, power setting, aircraft configuration, aircraft weight, aircraft attitude, and yaw effects. CA VII.B.K2 Stall characteristics (i.e., airplane design) and impending stall and full stall indications (i.e., how to recognize by sight, sound, and feel). CA VII.B.K3 Factors and situations that can lead to a power-off stall and actions that can be taken to prevent it. CA VII.B.K4 Fundamentals of stall recovery. Risk Management CA VII.B.R1 Factors and situations that could lead to an inadvertent power-off stall, spin, and loss of control. CA VII.B.R2 Range and limitations of stall warning indicators (e.g., aircraft buffet, stall horn, etc.). CA VII.B.R3 Failure to recognize and recover at the stall warning during normal operations. CA VII.B.R5 Secondary stalls, accelerated stalls, and cross-control stalls. Effect of environmental elements on aircraft performance related to power-off stalls (e.g., turbulence, microbursts, and high density altitude). CA VII.B.R7 Collision hazards, to include aircraft, terrain, obstacles, and wires. CA VII.B.R8 Distractions, loss of situational awareness, and/or improper task management. The applicant demonstrates the ability to: CA VII.B.S3 CA VII.B.S3 CA VII.B.S3 CA VII.B.S4 Select an entry altitude that will allow the Task to be completed no lower than 1,500 feet AGL (ABEL, ABES) or 3,000 feet AGL (AMEL, AMES). CA VII.B.S4 CA VII.B.S5 CA VII.B.S5 The applicant demonstrates the ability to: CA VII.B.S4 CA VII.B.S5 CA VII.B.S5 CA VII.B.S5 CA VII.B.S5 CA VII.B.S6 CA VII.B.S7 Ca VII.B.S8 Effect of environmental elements on aircraft performance related to lower than 1,500 feet AGL (AMEL, AMES). CA VI	References	FAA-H-8083-2 FAA-H-8083-3: AC 61-67: POH/AFM
Aerodynamics associated with stalls in various aircraft configurations and attitudes, to include the relationship between angle of attack, airspeed, load factor, power setting, aircraft configuration, aircraft weight, aircraft attitude, and yaw effects. CA.VII.B.K2 Stall characteristics (i.e., airplane design) and impending stall and full stall indications (i.e., how to recognize by sight, sound, and feel). CA.VII.B.K3 CA.VII.B.K4 Fundamentals of stall recovery. Risk Management CA.VII.B.R1 Factors and situations that could lead to an inadvertent power-off stall, spin, and loss of control. CA.VII.B.R2 Range and limitations of stall warning indicators (e.g., aircraft buffet, stall horn, etc.). CA.VII.B.R3 Failure to recognize and recover at the stall warning during normal operations. CA.VII.B.R6 CA.VII.B.R7 Secondary stalls, accelerated stalls, and cross-control stalls. Effect of environmental elements on aircraft performance related to power-off stalls (e.g., turbulence, microbursts, and high density altitude). CA.VII.B.R7 CA.VII.B.R8 The applicant demonstrates the ability to: CA.VII.B.R8 CA.VII.B.R9 CA.VII.B.R1 CIGISION hazards, to include aircraft, terrain, obstacles, and wires. CA.VII.B.R1 CA.VII.B.R1 CIERT the area. Select an entry altitude that will allow the Task to be completed no lower than 1,500 feet AGL (AISEL, ASES) or 3,000 feet AGL (AMEL, AMES). CA.VII.B.S3 CA.VII.B.S4 CA.VII.B.S5 Transition smoothly from the approach or landing attitude to a pitch attitude that will induce a stall. CA.VII.B.S6 CA.VII.B.S8 CA.VII.B.S8 Execute a stall recovery in accordance with procedures set forth in the POH/AFM. CA.VII.B.S8 Execute a stall recovery in accordance with procedures set forth in the POH/AFM. Accolerate to V _x or V _y speed before the final flap retraction; return to the altitude, heading, and column of the seding, and column of the seding, after a positive rate of climb is established.	Objective	To determine that the applicant exhibits satisfactory knowledge, risk management, and skills
include the relationship between angle of attack, airspeed, load factor, power setting, aircraft configuration, aircraft weight, aircraft attitude, and yaw effects. CA.VII.B.K2 CA.VII.B.K3 Factors and situations that can lead to a power-off stall and actions that can be taken to prevent it. CA.VII.B.K4 Fundamentals of stall recovery. Risk Management CA.VII.B.R1 Factors and situations that can lead to a power-off stall and actions that can be taken to prevent it. CA.VII.B.R1 Factors and situations that could lead to an inadvertent power-off stall, spin, and loss of control. CA.VII.B.R2 Factors and situations that could lead to an inadvertent power-off stall, spin, and loss of control. CA.VII.B.R3 Failure to recognize and recover at the stall warning during normal operations. CA.VII.B.R3 Failure to recognize and recover at the stall warning during normal operations. CA.VII.B.R5 CA.VII.B.R6 CA.VII.B.R7 Collision hazards, to include aircraft, terrain, obstacles, and wires. CA.VII.B.R8 Skills The applicant demonstrates the ability to: CA.VII.B.R1 CA.VII.B.R3 CA.VII.B.R3 CA.VII.B.R3 CA.VII.B.R3 Ca.VII.B.S3 CA.VII.B.S4 Configure the airplane in the approach or landing configuration, as specified by the evaluator, and maintain coordinated flight throughout the maneuver. CA.VII.B.S4 CA.VII.B.S5 CA.VII.B.S6 CA.VII.B.S7 CA.VII.B.S8 CA.VII.B.S8 CA.VII.B.S8 CA.VII.B.S8 CA.VII.B.S8 CA.VII.B.S8 CA.VII.B.S9 CA.	Knowledge	The applicant demonstrates understanding of:
CA.VII.B.K3 CA.VII.B.K3 Factors and situations that can lead to a power-off stall and actions that can be taken to prevent it. CA.VII.B.K4 Findamentals of stall recovery. Risk Management CA.VII.B.R1 Factors and situations that could lead to an inadvertent power-off stall, spin, and loss of control. CA.VII.B.R2 Range and limitations of stall warning indicators (e.g., aircraft buffet, stall horn, etc.). CA.VII.B.R3 Failure to recognize and recover at the stall warning during normal operations. CA.VII.B.R5 Secondary stalls, accelerated stalls, and cross-control stalls. CA.VII.B.R6 Effect of environmental elements on aircraft performance related to power-off stalls (e.g., turbulence, microbursts, and high density altitude). CA.VII.B.R7 Collision hazards, to include aircraft, terrain, obstacles, and wires. CA.VII.B.R8 Distractions, loss of situational awareness, and/or improper task management. Skills The applicant demonstrates the ability to: CA.VII.B.S1 CA.VII.B.S2 CA.VII.B.S3 CA.VII.B.S3 CA.VII.B.S3 CA.VII.B.S3 CA.VII.B.S4 Establish a stablized descent. CA.VII.B.S5 CA.VII.B.S6 CA.VII.B.S7 CA.VII.B.S7 CA.VII.B.S8 Establish a stablized descent. CA.VII.B.S8 Execute a stall recovery in accordance with procedures set forth in the POH/AFM. Retract the flaps to the recommended setting; retract the landing gear, if retractable, after a positive rate of climb is established. CA.VII.B.S9 Accelerate to V _x or V _y speed before the final flap retraction; return to the altitude, heading,	CA.VII.B.K1	include the relationship between angle of attack, airspeed, load factor, power setting,
CA.VII.B.K3 prevent it. CA.VII.B.K4 Fundamentals of stall recovery. Risk Management CA.VII.B.R1 Factors and situations that could lead to an inadvertent power-off stall, spin, and loss of control. CA.VII.B.R2 Range and limitations of stall warning indicators (e.g., aircraft buffet, stall horn, etc.). CA.VII.B.R3 Failure to recognize and recover at the stall warning during normal operations. CA.VII.B.R4 Improper stall recovery procedure. CA.VII.B.R5 Secondary stalls, accelerated stalls, and cross-control stalls. CA.VII.B.R6 Effect of environmental elements on aircraft performance related to power-off stalls (e.g., turbulence, microbursts, and high density altitude). CA.VII.B.R7 Collision hazards, to include aircraft, terrain, obstacles, and wires. CA.VII.B.R8 Distractions, loss of situational awareness, and/or improper task management. Skills The applicant demonstrates the ability to: CA.VII.B.S1 Clear the area. CA.VII.B.S2 Select an entry altitude that will allow the Task to be completed no lower than 1,500 feet AGL (ASEL, ASES) or 3,000 feet AGL (AMEL, AMES). CA.VII.B.S3 Configure the airplane in the approach or landing configuration, as specified by the evaluator, and maintain coordinated flight throughout the maneuver. CA.VII.B.S4 Establish a stabilized descent. CA.VII.B.S6 Maintain a specified heading, ±10 if in straight flight, maintain a specified angle of bank not to exceed 20°, ±5°, if in turning flight, while inducing the stall. CA.VII.B.S8 Execute a stall recovery in accordance with procedures set forth in the POHIAFM. CA.VII.B.S9 Execute a stall recovery in accordance with procedures set forth in the POHIAFM. CA.VII.B.S9 Accelerate to V _x or V _y speed before the final flap retraction; return to the altitude, heading,	CA.VII.B.K2	
Risk Management CA.VII.B.R1 Factors and situations that could lead to an inadvertent power-off stall, spin, and loss of control. CA.VII.B.R2 Range and limitations of stall warning indicators (e.g., aircraft buffet, stall horn, etc.). CA.VII.B.R3 Failure to recognize and recover at the stall warning during normal operations. CA.VII.B.R4 Improper stall recovery procedure. CA.VII.B.R5 Secondary stalls, accelerated stalls, and cross-control stalls. CA.VII.B.R6 Effect of environmental elements on aircraft performance related to power-off stalls (e.g., turbulence, microbursts, and high density altitude). CA.VII.B.R7 Collision hazards, to include aircraft, terrain, obstacles, and wires. CA.VII.B.R8 Distractions, loss of situational awareness, and/or improper task management. Skills The applicant demonstrates the ability to: CA.VII.B.S1 CA.VII.B.S2 CA.VII.B.S3 Configure the airplane in the approach or landing configuration, as specified by the evaluator, and maintain coordinated flight throughout the maneuver. CA.VII.B.S5 CA.VII.B.S5 Maintain a specified heading, ±10 if in straight flight, maintain a specified angle of bank not to exceed 20°, ±5°, if in turning flight, while inducing the stall. CA.VII.B.S9 CA.VII.B.S9 CA.VII.B.S9 Execute a stall recovery in accordance with procedures set forth in the POH/AFM. CA.VII.B.S9 CA.VII.B.S9 CA.VII.B.S9 Accelerate to V _x or V _y speed before the final flap retraction; return to the altitude, heading,	CA.VII.B.K3	
The applicant demonstrates the ability to identify, assess and mitigate risks, encompassing: CA.VII.B.R1 Factors and situations that could lead to an inadvertent power-off stall, spin, and loss of control. CA.VII.B.R2 Range and limitations of stall warning indicators (e.g., aircraft buffet, stall hom, etc.). CA.VII.B.R3 Failure to recognize and recover at the stall warning during normal operations. CA.VII.B.R4 Improper stall recovery procedure. CA.VII.B.R5 Secondary stalls, accelerated stalls, and cross-control stalls. CA.VII.B.R6 Effect of environmental elements on aircraft performance related to power-off stalls (e.g., turbulence, microbursts, and high density altitude). CA.VII.B.R7 Collision hazards, to include aircraft, terrain, obstacles, and wires. CA.VII.B.R8 Distractions, loss of situational awareness, and/or improper task management. Skills The applicant demonstrates the ability to: CA.VII.B.S1 Clear the area. CA.VII.B.S2 Select an entry altitude that will allow the Task to be completed no lower than 1,500 feet AGL (ASEL, ASES) or 3,000 feet AGL (AMEL, AMES). CA.VII.B.S3 Configure the airplane in the approach or landing configuration, as specified by the evaluator, and maintain coordinated flight throughout the maneuver. CA.VII.B.S4 Establish a stabilized descent. CA.VII.B.S5 Transition smoothly from the approach or landing attitude to a pitch attitude that will induce a stall. CA.VII.B.S6 Maintain a specified heading, ±10 if in straight flight, maintain a specified angle of bank not to exceed 20°, ±5°, if in turning flight, while inducing the stall. CA.VII.B.S8 Execute a stall recovery in accordance with procedures set forth in the POH/AFM. CA.VII.B.S9 Acknowledge the cues and recover promptly at the first indication of an impending stall (e.g., aircraft buffet, stall hom, etc.). CA.VII.B.S9 Acknowledge the cues and recover promptly at the first indication of an impending stall (e.g., aircraft buffet, stall hom, etc.). CA.VII.	CA.VII.B.K4	Fundamentals of stall recovery.
CA.VII.B.R2 Range and limitations of stall warning indicators (e.g., aircraft buffet, stall horn, etc.). CA.VII.B.R3 Failure to recognize and recover at the stall warning during normal operations. CA.VII.B.R4 Improper stall recovery procedure. CA.VII.B.R5 Secondary stalls, accelerated stalls, and cross-control stalls. CA.VII.B.R6 Effect of environmental elements on aircraft performance related to power-off stalls (e.g., turbulence, microbursts, and high density altitude). CA.VII.B.R7 Collision hazards, to include aircraft, terrain, obstacles, and wires. CA.VII.B.R8 Distractions, loss of situational awareness, and/or improper task management. Skills The applicant demonstrates the ability to: CA.VII.B.S1 Clear the area. CA.VII.B.S2 Select an entry altitude that will allow the Task to be completed no lower than 1,500 feet AGL (ASEL, ASES) or 3,000 feet AGL (AMEL, AMES). CA.VII.B.S3 Configure the airplane in the approach or landing configuration, as specified by the evaluator, and maintain coordinated flight throughout the maneuver. CA.VII.B.S4 Establish a stabilized descent. CA.VII.B.S5 Maintain a specified heading, ±10 if in straight flight, maintain a specified angle of bank not to exceed 20°, ±5°, if in turning flight, while inducing the stall. CA.VII.B.S8 Execute a stall recovery in accordance with procedures set forth in the POH/AFM. CA.VII.B.S9 Retract the flaps to the recommended setting; retract the landing gear, if retractable, after a positive rate of climb is established. CA.VII.B.S9 Accelerate to Vxor Vx pseed before the final flap retraction; return to the altitude, heading,		
CA.VII.B.R3 Failure to recognize and recover at the stall warning during normal operations. CA.VII.B.R4 Improper stall recovery procedure. CA.VII.B.R5 Secondary stalls, accelerated stalls, and cross-control stalls. CA.VII.B.R6 Effect of environmental elements on aircraft performance related to power-off stalls (e.g., turbulence, microbursts, and high density altitude). CA.VII.B.R7 Collision hazards, to include aircraft, terrain, obstacles, and wires. CA.VII.B.R8 Distractions, loss of situational awareness, and/or improper task management. Skills The applicant demonstrates the ability to: CA.VII.B.S1 Clear the area. CA.VII.B.S2 Select an entry altitude that will allow the Task to be completed no lower than 1,500 feet AGL (AJEL, ASES) or 3,000 feet AGL (AMEL, AMES). CA.VII.B.S3 Configure the airplane in the approach or landing configuration, as specified by the evaluator, and maintain coordinated flight throughout the maneuver. CA.VII.B.S5 Transition smoothly from the approach or landing attitude to a pitch attitude that will induce a stall. CA.VII.B.S6 Maintain a specified heading, ±10 if in straight flight, maintain a specified angle of bank not to exceed 20°, ±5°, if in turning flight, while inducing the stall. CA.VII.B.S8 Execute a stall recovery in accordance with procedures set forth in the POH/AFM. CA.VII.B.S9 Retract the flaps to the recommended setting; retract the landing gear, if retractable, after a positive rate of climb is established. CA.VII.B.S9 Accelerate to V _x or V _y speed before the final flap retraction; return to the altitude, heading,	CA.VII.B.R1	
CA.VII.B.R4 Improper stall recovery procedure. CA.VII.B.R5 Secondary stalls, accelerated stalls, and cross-control stalls. CA.VII.B.R6 Effect of environmental elements on aircraft performance related to power-off stalls (e.g., turbulence, microbursts, and high density altitude). CA.VII.B.R7 Collision hazards, to include aircraft, terrain, obstacles, and wires. CA.VII.B.R8 Distractions, loss of situational awareness, and/or improper task management. Skills The applicant demonstrates the ability to: CA.VII.B.S1 Clear the area. CA.VII.B.S2 Select an entry altitude that will allow the Task to be completed no lower than 1,500 feet AGL (ANEL, AMES). CA.VII.B.S2 Configure the airplane in the approach or landing configuration, as specified by the evaluator, and maintain coordinated flight throughout the maneuver. CA.VII.B.S4 Establish a stabilized descent. CA.VII.B.S5 Maintain a specified heading, ±10 if in straight flight, maintain a specified angle of bank not to exceed 20°, ±5°, if in turning flight, while inducing the stall. CA.VII.B.S8 Execute a stall recovery in accordance with procedures set forth in the POH/AFM. CA.VII.B.S9 Retract the flaps to the recommended setting; retract the landing gear, if retractable, after a positive rate of climb is established. CA.VII.B.S9 Accelerate to Vx or Vy speed before the final flap retraction; return to the altitude, heading,	CA.VII.B.R2	Range and limitations of stall warning indicators (e.g., aircraft buffet, stall horn, etc.).
CA.VII.B.R5 Secondary stalls, accelerated stalls, and cross-control stalls. CA.VII.B.R6 Effect of environmental elements on aircraft performance related to power-off stalls (e.g., turbulence, microbursts, and high density altitude). CA.VII.B.R7 Collision hazards, to include aircraft, terrain, obstacles, and wires. CA.VII.B.R8 Distractions, loss of situational awareness, and/or improper task management. Skills The applicant demonstrates the ability to: CA.VII.B.S1 Ca.VII.B.S2 Ca.VII.B.S3 Ca.VII.B.S3 Ca.VII.B.S3 Ca.VII.B.S3 Ca.VII.B.S3 Ca.VII.B.S3 Ca.VII.B.S4 Establish a stabilized descent. Ca.VII.B.S5 Maintain a specified heading, ±10 if in straight flight, maintain a specified angle of bank not to exceed 20°, ±5°, if in turning flight, while inducing the stall. Ca.VII.B.S8 Ca.VII.B.S8 Ca.VII.B.S9 Ca.VII.B.S9 Execute a stall recovery in accordance with procedures set forth in the POH/AFM. Ca.VII.B.S9 Ca.VII.B.S9 Ca.VII.B.S9 Retract the flaps to the recommended setting; retract the landing gear, if retractable, after a positive rate of climb is established. Ca.VII.B.S9 Accelerate to Vxor Vx pseed before the final flap retraction; return to the altitude, heading,	CA.VII.B.R3	Failure to recognize and recover at the stall warning during normal operations.
CA.VII.B.R6 Effect of environmental elements on aircraft performance related to power-off stalls (e.g., turbulence, microbursts, and high density altitude). CA.VII.B.R7 CA.VII.B.R8 Distractions, loss of situational awareness, and/or improper task management. The applicant demonstrates the ability to: CA.VII.B.S1 CA.VII.B.S2 CA.VII.B.S2 CA.VII.B.S3 CA.VII.B.S3 CA.VII.B.S3 CA.VII.B.S4 Establish a stabilized descent. CA.VII.B.S5 CA.VII.B.S5 CA.VII.B.S6 Maintain a specified heading, ±10 if in straight filight, maintain a specified angle of bank not to exceed 20°, ±5°, if in turning flight, while inducing the stall. CA.VII.B.S8 CA.VII.B.S8 CA.VII.B.S9 CA.VII.B.S9 CA.VII.B.S9 Execute a stall recovery in accordance with procedures set forth in the POH/AFM. CA.VII.B.S9 CA.VII.B.S9 CA.VII.B.S9 Retract the flaps to the recommended setting; retract the landing gear, if retractable, after a positive rate of climb is established. CA.VII.B.S9 CA.VII.B.S9 Accelerate to Vxor Vx pseed before the final flap retraction; return to the altitude, heading,	CA.VII.B.R4	Improper stall recovery procedure.
CA.VII.B.R6 CA.VII.B.R7 Collision hazards, to include aircraft, terrain, obstacles, and wires. CA.VII.B.R8 Distractions, loss of situational awareness, and/or improper task management. Skills The applicant demonstrates the ability to: CA.VII.B.S1 CA.VII.B.S2 Select an entry altitude that will allow the Task to be completed no lower than 1,500 feet AGL (ASEL, ASES) or 3,000 feet AGL (AMEL, AMES). CA.VII.B.S3 CA.VII.B.S3 CA.VII.B.S4 CA.VII.B.S5 CA.VII.B.S5 Maintain a specified heading, ±10 if in straight flight, maintain a specified angle of bank not to exceed 20°, ±5°, if in turning flight, while inducing the stall. CA.VII.B.S8 CA.VII.B.S8 Execute a stall recovery in accordance with procedures set forth in the POH/AFM. CA.VII.B.S9 CA.VII.B.S9 CA.VII.B.S9 CA.VII.B.S9 CA.VII.B.S9 Accelerate to V _x or V _y speed before the final flap retraction; return to the altitude, heading,	CA.VII.B.R5	Secondary stalls, accelerated stalls, and cross-control stalls.
CA.VII.B.S5 CA.VII.B.S5 CA.VII.B.S6 CA.VII.B.S7 CA.VII.B.S8 CA.VII.B.S8 CA.VII.B.S9 Accelerate to V _X or V _Y speed before the final flap retraction; return to the altitude, heading,	CA.VII.B.R6	
Skills The applicant demonstrates the ability to: CA.VII.B.S1 Clear the area. Select an entry altitude that will allow the Task to be completed no lower than 1,500 feet AGL (ASEL, ASES) or 3,000 feet AGL (AMEL, AMES). CA.VII.B.S3 CA.VII.B.S3 CS.VII.B.S3 CS.VII.B.S4 Establish a stabilized descent. CA.VII.B.S5 Transition smoothly from the approach or landing attitude to a pitch attitude that will induce a stall. CA.VII.B.S6 Maintain a specified heading, ±10 if in straight flight, maintain a specified angle of bank not to exceed 20°, ±5°, if in turning flight, while inducing the stall. CA.VII.B.S7 CA.VII.B.S8 Execute a stall recovery in accordance with procedures set forth in the POH/AFM. CA.VII.B.S9 Retract the flaps to the recommended setting; retract the landing gear, if retractable, after a positive rate of climb is established. CA.VII.B.S9 Accelerate to Vx or Vx pseed before the final flap retraction; return to the altitude, heading,	CA.VII.B.R7	Collision hazards, to include aircraft, terrain, obstacles, and wires.
CA.VII.B.S1 Clear the area. CA.VII.B.S2 Select an entry altitude that will allow the Task to be completed no lower than 1,500 feet AGL (ASEL, ASES) or 3,000 feet AGL (AMEL, AMES). CA.VII.B.S3 Configure the airplane in the approach or landing configuration, as specified by the evaluator, and maintain coordinated flight throughout the maneuver. CA.VII.B.S4 Establish a stabilized descent. CA.VII.B.S5 Transition smoothly from the approach or landing attitude to a pitch attitude that will induce a stall. CA.VII.B.S6 Maintain a specified heading, ±10 if in straight flight, maintain a specified angle of bank not to exceed 20°, ±5°, if in turning flight, while inducing the stall. CA.VII.B.S7 Acknowledge the cues and recover promptly at the first indication of an impending stall (e.g., aircraft buffet, stall horn, etc.). CA.VII.B.S8 Execute a stall recovery in accordance with procedures set forth in the POH/AFM. CA.VII.B.S9 Accelerate to Vx or Vy speed before the final flap retraction; return to the altitude, heading,	CA.VII.B.R8	Distractions, loss of situational awareness, and/or improper task management.
CA.VII.B.S2 Select an entry altitude that will allow the Task to be completed no lower than 1,500 feet AGL (ASEL, ASES) or 3,000 feet AGL (AMEL, AMES). CA.VII.B.S3 CA.VII.B.S3 CA.VII.B.S4 CA.VII.B.S5 CA.VII.B.S5 CA.VII.B.S6 CA.VII.B.S6 CA.VII.B.S7 Acknowledge the cues and recover promptly at the first indication of an impending stall (e.g., aircraft buffet, stall horn, etc.). CA.VII.B.S8 CA.VII.B.S9 CA.VII.B.S9 Retract the flaps to the recommended setting; retract the landing gear, if retractable, after a positive rate of climb is established. CA.VII.B.S9 Accelerate to V _x or V _y speed before the final flap retraction; return to the altitude, heading,	Skills	The applicant demonstrates the ability to:
CA.VII.B.S3 AGL (ASEL, ASES) or 3,000 feet AGL (AMEL, AMES). CA.VII.B.S3 CA.VII.B.S3 CA.VII.B.S3 CA.VII.B.S4 CA.VII.B.S5 CA.VII.B.S6 CA.VII.B.S6 CA.VII.B.S7 AGL (ASEL, ASES) or 3,000 feet AGL (AMEL, AMES). CA.VII.B.S7 CA.VII.B.S8 CA.VII.B.S8 CA.VII.B.S9 CA.VII.B.S9 CA.VII.B.S8 CA.VII.B.S8 CA.VII.B.S8 CA.VII.B.S8 CA.VII.B.S9 CA.VII.B.S9 CA.VII.B.S9 CA.VII.B.S9 CA.VII.B.S9 CA.VII.B.S9 CA.VII.B.S9 Accelerate to V _x or V _y speed before the final flap retraction; return to the altitude, heading,	CA.VII.B.S1	
cA.VII.B.S3 evaluator, and maintain coordinated flight throughout the maneuver. CA.VII.B.S4 Establish a stabilized descent. CA.VII.B.S5 Transition smoothly from the approach or landing attitude to a pitch attitude that will induce a stall. CA.VII.B.S6 Maintain a specified heading, ±10 if in straight flight, maintain a specified angle of bank not to exceed 20°, ±5°, if in turning flight, while inducing the stall. CA.VII.B.S7 Acknowledge the cues and recover promptly at the first indication of an impending stall (e.g., aircraft buffet, stall hom, etc.). CA.VII.B.S8 Execute a stall recovery in accordance with procedures set forth in the POH/AFM. CA.VII.B.S9 Retract the flaps to the recommended setting; retract the landing gear, if retractable, after a positive rate of climb is established. CA.VII.B.S9 Accelerate to V _X or V _Y speed before the final flap retraction; return to the altitude, heading,	CA.VII.B.S2	
CA.VII.B.S5 Transition smoothly from the approach or landing attitude to a pitch attitude that will induce a stall. CA.VII.B.S6 Maintain a specified heading, ±10 if in straight flight, maintain a specified angle of bank not to exceed 20°, ±5°, if in turning flight, while inducing the stall. Acknowledge the cues and recover promptly at the first indication of an impending stall (e.g., aircraft buffet, stall horn, etc.). CA.VII.B.S8 Execute a stall recovery in accordance with procedures set forth in the POH/AFM. CA.VII.B.S9 Retract the flaps to the recommended setting; retract the landing gear, if retractable, after a positive rate of climb is established. CA.VII.B.S40 Accelerate to V _X or V _Y speed before the final flap retraction; return to the altitude, heading,	CA.VII.B.S3	
CA.VII.B.S5 a stall. CA.VII.B.S6 Maintain a specified heading, ±10 if in straight flight, maintain a specified angle of bank not to exceed 20°, ±5°, if in turning flight, while inducing the stall. Acknowledge the cues and recover promptly at the first indication of an impending stall (e.g., aircraft buffet, stall horn, etc.). CA.VII.B.S8 Execute a stall recovery in accordance with procedures set forth in the POH/AFM. CA.VII.B.S9 Retract the flaps to the recommended setting; retract the landing gear, if retractable, after a positive rate of climb is established. CA.VII.B.S40 Accelerate to V _x or V _y speed before the final flap retraction; return to the altitude, heading,	CA.VII.B.S4	Establish a stabilized descent.
CA.VII.B.S6 to exceed 20°, ±5°, if in turning flight, while inducing the stall. CA.VII.B.S7 Acknowledge the cues and recover promptly at the first indication of an impending stall (e.g., aircraft buffet, stall horn, etc.). CA.VII.B.S8 Execute a stall recovery in accordance with procedures set forth in the POH/AFM. CA.VII.B.S9 Retract the flaps to the recommended setting; retract the landing gear, if retractable, after a positive rate of climb is established. CA.VII.B.S9 Accelerate to V _x or V _y speed before the final flap retraction; return to the altitude, heading,	CA.VII.B.S5	
CA.VII.B.S7 (e.g., aircraft buffet, stall horn, etc.). CA.VII.B.S8 Execute a stall recovery in accordance with procedures set forth in the POH/AFM. CA.VII.B.S9 Retract the flaps to the recommended setting; retract the landing gear, if retractable, after a positive rate of climb is established. CA.VII.B.S40 Accelerate to V _x or V _y speed before the final flap retraction; return to the altitude, heading,	CA.VII.B.S6	
CA.VII.B.S9 Retract the flaps to the recommended setting; retract the landing gear, if retractable, after a positive rate of climb is established. CA.VII.B.S10 Accelerate to V _X or V _Y speed before the final flap retraction; return to the altitude, heading,	CA.VII.B.S7	
a positive rate of climb is established. CAVILE S40 Accelerate to V _X or V _Y speed before the final flap retraction; return to the altitude, heading,	CA.VII.B.S8	·
	CA.VII.B.S9	
	CA.VII.B.S10	

VII. Slow Flight and Stalls

Task C. Power-On Stalls	
References	FAA-H-8083-2, FAA-H-8083-3; AC 61-67; POH/AFM
Objective	To determine that the applicant exhibits satisfactory knowledge, risk management, and skills associated with power-on stalls.
Objective	Note: See <u>Appendix 6</u> : Safety of Flight and <u>Appendix 7</u> : Aircraft, Equipment, and Operational Requirements & Limitations.
Knowledge	The applicant demonstrates understanding of:
CA.VII.C.K1	Aerodynamics associated with stalls in various aircraft configurations, to include the relationship between angle of attack, airspeed, load factor, power setting, aircraft weight and center of gravity, aircraft attitude, and yaw effects.
CA.VII.C.K2	Stall characteristics (i.e., airplane design) and impending stall and full stall indications (i.e., how to recognize by sight, sound, or feel).
CA.VII.C.K3	Factors and situations that can lead to a power-on stall and actions that can be taken to prevent it.
CA.VII.C.K4	Fundamentals of stall recovery.
Risk Management	The applicant demonstrates the ability to identify, assess and mitigate risks, encompassing:
CA.VII.C.R1	Factors and situations that could lead to an inadvertent power-on stall, spin, and loss of control.
CA.VII.C.R2	Range and limitations of stall warning indicators (e.g., aircraft buffet, stall horn, etc.).
CA.VII.C.R3 Failure to recognize and recover at the stall warning during normal operations.	
CA.VII.C.R4	Improper stall recovery procedure.
CA.VII.C.R5	Secondary stalls, accelerated stalls, elevator trim stalls, and cross-control stalls.
CA.VII.C.R6	Effect of environmental elements on aircraft performance related to power-on stalls (e.g., turbulence, microbursts, and high density altitude).
CA.VII.C.R7	Collision hazards, to include aircraft, terrain, obstacles, and wires.
CA.VII.C.R8	Distractions, loss of situational awareness, and/or improper task management.
Skills The applicant demonstrates the ability to:	
CA.VII.C.S1	Clear the area.
CA.VII.C.S2	Select an entry altitude that will allow the Task to be completed no lower than 1,500 feet AGL (ASEL, ASES) or 3,000 feet AGL (AMEL, AMES).
CA.VII.C.S3	Establish the takeoff, departure, or cruise configuration, as specified by the evaluator, and maintain coordinated flight throughout the maneuver.
CA.VII.C.S4	Set power (as assigned by the evaluator) to no less than 65 percent available power.
CA.VII.C.S5	Transition smoothly from the takeoff, departure, or cruise attitude to the pitch attitude that will induce an impending stall.
CA.VII.C.S6	Maintain a specified heading, ±10° if in straight flight; maintain a specified angle of bank not to exceed 20°, ±10°, if in turning flight, until an impending stall is reached.
CA.VII.C.S7	Acknowledge the cues and promptly recover at the first indication of an impending stall (e.g., aircraft buffet, stall hom, etc.).
CA.VII.C.S8	Execute a stall recovery in accordance with procedures set forth in the POH/AFM.
CA.VII.C.S9	Retract the flaps to the recommended setting, if applicable; retract the landing gear, if retractable, after a positive rate of climb is established.
CA.VII.C.S10	Accelerate to V _X or V _Y speed before the final flap retraction; return to the altitude, heading, and airspeed specified by the evaluator.

Commercial ACS - June 2017



Commercial Pilot ACS - Accelerated Stall Task

- To perform an accelerated stall safely in a multiengine airplane and achieve the learning objectives, the FAA emphasizes the power should be set so that the airspeed is at, or below, the design maneuvering speed (V_A) for the airplane.
- The pilot should maintain coordinated flight and, once the turn is established, use a deceleration rate of 3-5 knots per second to reach the first indications of a stall.
- The pilot should promptly initiate the stall recovery procedure at the first indication of a stall.
- During the recovery, the FAA stresses the importance of reducing the angle of attack first, followed by rolling wings level prior to the addition of power to alleviate the risk of asymmetric thrust while in a turn.
- The FAA also notes that the pilot should delay application of high power if the aircraft is not above V_{MC} and responding as expected.

VII. Slow Flight and Stalls

Task	D. Assoluted Stalls	
Tuon	D. Accelerated Stalls	
References	FAA-H-8083-2, FAA-H-8083-3; AC 61-67; POH/AFM	
Objective	To determine that the applicant exhibits satisfactory knowledge, risk management related to accelerated (power-on or power-off) stalls.	
Objective	Note: See <u>Appendix 6</u> : Safety of Flight and <u>Appendix 7</u> : Aircraft, Equipment, and Operational Requirements & Limitations.	
Knowledge	The applicant demonstrates understanding of:	
CA.VII.D.K1	Aerodynamics associated with accelerated stalls in various aircraft configurations, to include the relationship between angle of attack, airspeed, load factor, power setting, aircraft weight and center of gravity, aircraft attitude, and yaw effects.	
CA.VII.D.K2	Stall characteristics (i.e., airplane design) and impending stall and full stall indications (i.e., how to recognize by sight, sound, or feel).	
CA.VII.D.K3	Factors and situations that can lead to an accelerated stall and actions that can be taken to prevent it.	
CA.VII.D.K4	Fundamentals of stall recovery.	
Risk Management	The applicant demonstrates the ability to identify, assess and mitigate risks, encompassing:	
CA.VII.D.R1	Factors and situations that could lead to an inadvertent accelerated stall, spin, and loss of control.	
CA.VII.D.R2	Range and limitations of stall warning indicators (e.g., aircraft buffet, stall horn, etc.).	
CA.VII.D.R3	Failure to recognize and recover at the stall warning during normal operations.	
CA.VII.D.R4	Improper stall recovery procedure.	
CA.VII.D.R5	Secondary stalls, cross-control stalls, and spins.	
CA.VII.D.R6	Effect of environmental elements on aircraft performance related to accelerated stalls (e.g., turbulence, microbursts, and high density altitude).	
CA.VII.D.R7	Collision hazards, to include aircraft, terrain, obstacles, and wires.	
CA.VII.D.R8	Distractions, loss of situational awareness, and/or improper task management.	
Skills	The applicant demonstrates the ability to:	
CA.VII.D.S1	Clear the area.	
CA.VII.D.S2	Select an entry altitude that will allow the Task to be completed no lower than 3,000 feet AGL.	
CA.VII.D.S3	Establish the configuration as specified by the evaluator.	
CA.VII.D.S4	Set power appropriate for the configuration, such that the airspeed does not exceed the maneuvering speed (V _A), flap extension speed (V _{FE}), landing gear extended speed (V _{LE}), and any other POH/AFM limitation.	
CA.VII.D.S5	Establish and maintain a coordinated turn in a 45° bank, increasing elevator back pressure smoothly and firmly until an impending stall is reached.	
CA.VII.D.S6	Acknowledge the cues and recover promptly at the first indication of an impending stall (e.g., aircraft buffet, stall hom, etc.).	
CA.VII.D.S7	Execute a stall recovery in accordance with procedures set forth in the POH/AFM.	
CA.VII.D.S8	Retract the flaps to the recommended setting, if applicable; retract the landing gear, if retractable, after a positive rate of climb is established.	
CA.VII.D.S9	Accelerate to V _X or V _Y speed before the final flap retraction; return to the altitude, heading, and airspeed specified by the evaluator.	

Commercial ACS - June 2017



- Read carefully!
- As discussed earlier in this presentation, Task elements in the 2017 versions have been streamlined and edited.
- The ACS places introductory material from the PTS in specifically focused appendices.
 Some have been updated.
- Lengthy notes in individual PTS
 Tasks have been integrated into the appropriate Appendix.

Appendix Table of Contents

Appendix 1: The Knowledge Test Eligibility, Prerequisites and Testing Centers	A-1
Knowledge Test Description	A-1
Knowledge Test Tables	A-1
Knowledge Test Blueprint	A-2
English Language Proficiency	A-2
Knowledge Test Requirements	A-2
Knowledge Test Centers	A-3
Knowledge Test Registration	
Appendix 2: Knowledge Test Procedures and Tips	A-4
Acceptable Materials	A-4
Test Tips	A-4
Cheating or Other Unauthorized Conduct	A-5
Testing Procedures for Applicants Requesting Special Accommodations	A-5
Appendix 3: Airman Knowledge Test Report	A-6
FAA Knowledge Test Question Coding	A-6
Appendix 4: The Practical Test – Eligibility and Prerequisites	A-7
Appendix 5: Practical Test Roles, Responsibilities, and Outcomes	A-8
Applicant Responsibilities	A-8
Instructor Responsibilities	
Evaluator Responsibilities	A-8
Possible Outcomes of the Test	A-9
Additional Rating Task Table	A-12
Appendix 6: Safety of Flight	
General	
Stall and Spin Awareness	A-17
Use of Checklists	
Use of Distractions	
Positive Exchange of Flight Controls	
Aeronautical Decision Making, Risk Management, CRM and SRM	
Multiengine Considerations	
Single-Engine Considerations	A-18
High Performance Aircraft Considerations	A-18
Appendix 7: Aircraft, Equipment, and Operational Requirements & Limitations	A-19
Aircraft Requirements & Limitations.	
Equipment Requirements & Limitations	
Operational Requirements & Limitations	
Appendix 8: Use of Flight Simulation Training Devices (FSTD) and Aviation Training Devices (ATD): Airplane Single-Engine, Multi Engine Land and Sea	A-20
Use of FSTDs	
Use of ATDs.	
Credit for Time in an FSTD	
Credit for Time in an ATD	A-21
Use of an FSTD on a Practical Test	A-22
Appendix 9: References	A-23
Appendix 10: Abbreviations and Acronyms	A-24

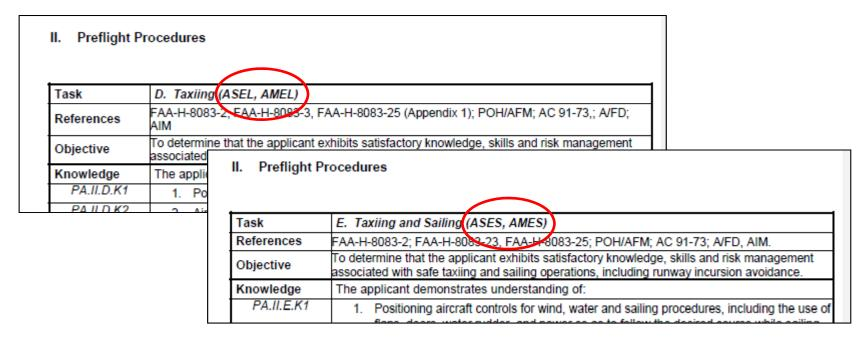


Learn how the ACS format works

- Area of Operations
- Task I. Preflight Preparation
- Elements

Task	Task E. National Airspace System
References	14 CFR parts 71, 91, 93; FAA-H-8083-2; Navigation Charts; AIM
Objective	To determine that the applicant exhibits satisfactory knowledge, risk management, and skills associated with the National Airspace System (NAS) operating under VFR as a private pilot.
Knowledge	The applicant demonstrates understanding of:
PA.I.E.K1	Types of airspace/airspace classes and associated requirements and limitations.
PA.I.E.K2	Charting symbology.
PA.I.E.K3	Special use airspace (SUA), special flight rules areas (SFRA), temporary flight restrictions (TFR), and other airspace areas.
Risk Management	The applicant demonstrates the ability to identify, assess and mitigate risks, encompassing:
PA.I.E.R1	Various classes of airspace.
Skills	The applicant demonstrates the ability to:
PA.I.E.S1	Explain the requirements for basic VFR weather minimums and flying in particular classes of airspace, to include SUA, SFRA, and TFR.
PA.I.E.S2	Correctly identify airspace and operate in accordance with associated communication and equipment requirements.
	References Objective Knowledge PA.I.E.K1 PA.I.E.K2 PA.I.E.K3 Risk Management PA.I.E.R1 Skills PA.I.E.S1

A Task within an Area of Operation applies to all classes in the category – in this
case, the airplane category – unless the Task title includes a limitation.



 The evaluator's Plan of Action must include all Areas of Operation and Tasks that apply to the category and class of the aircraft brought to the test.

Evaluator's Plan of Action must include:

- At least one Knowledge Element
- At least one Risk Management Element
- All Skill Elements from required Tasks
- All subjects missed on the knowledge test



- The evaluator may use Task Elements from missed knowledge test subjects to meet the minimum requirement for one Knowledge and one Risk management element.
- The evaluator has the discretion to select additional elements if the knowledge test report or the applicant's response to questions indicates weakness in a given Task.

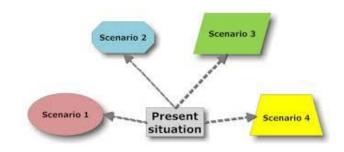
I. Preflight Preparation

If the Task includes subelements, the evaluator may select an appropriate sub-element to assess.

Task	Task F. Performance and Limitations	
References FAA-H-8083-1, FAA-H-8083-2, FAA-H-8083-3, FAA-H-8083-25; POH/AFM		
Objective	To determine that the applicant exhibits satisfactory knowledge, risk management, and skills associated with operating an aircraft safely within the parameters of its performance capabilities and limitations.	
Knowledge	The applicant demonstrates understanding of:	
PA.I.F.K1	Elements related to performance and limitations by explaining the use of charts, tables, and data to determine performance.	
PA.I.F.K2	Factors affecting performance to include:	
PA.I.F.K2a	a. Atmospheric conditions	
PA.I.F.K2b b. Pilot technique		
PA.I.F.K2c	c. Aircraft condition	
PA.I.F.K2d	d. Airport environment	
PA.I.F.K2e	e. Loading	
PA.I.F.K2f	f. Weight and balance	
PA.I.F.K3	Aerodynamics.	
Risk Management	The applicant demonstrates the ability to identify, assess and mitigate risks, encompassing:	
PA.I.F.R1	Inaccurate use of manufacturer's performance charts, tables and data.	
PA.I.F.R2	Exceeding aircraft limitations.	
PA.I.F.R3	Possible differences between actual aircraft performance and published aircraft performance data.	
Skills	The applicant demonstrates the ability to:	
PA.I.F.S1	Compute the weight and balance, correct out-of-center of gravity (CG) loading errors and determine if the weight and balance remains within limits during all phases of flight.	
PA.I.F.S2 Demonstrate use of the appropriate aircraft manufacturer's approved performance tables and data.		



As with the PTS, the evaluator's Plan of Action should combine Tasks and Task Elements to create an efficient, scenario-based test.



The ACS should not make either the oral portion or the flight portion of the practical test any longer than it was with the PTS.



Using ACS Codes

I. Preflight Preparation

Task	Task D. Cross-Country Flight Planning	
References	s 14 CFR part 91; FAA-H-8083-2, FAA-H-8083-25; Navigation Charts; Chart Suppleme	
Objective	To determine that the applicant exhibits satisfactory knowledge, risk management, and skills associated with cross-country flights and VFR flight planning.	
Knowledge	The applicant demonstrates understanding of:	
PA.I.D.K1	Route planning, to include consideration of special use airspace and selection of appropriate navigation/communication systems and facilities.	
PA.I.D.K2	Altitude selection accounting for terrain and obstacles, glide distance of aircraft, VFR cruising altitudes, and the effect of wind.	
PA.I.D.K3	Calculating:	
PA.I.D.K3a	Time, climb and descent rates, course, distance, heading, true airspeed, and groundspeed	
PA.I.D.K3b	b. Estimated time of arrival to include conversion to universal coordinated time (UTC)	
PA.I.D.K3c	c. Fuel requirements, to include reserve	
PA.I.D.K4	Elements of a VFR flight plan.	
PA.I.D.K5	Procedures for activating and closing a VFR flight plan.	
Risk Management	The applicant demonstrates the ability to identify, assess and mitigate risks, encompassing:	
PA.I.D.R1	Pilot.	
PA.I.D.R2	Aircraft.	
PA.I.D.R3	Environment (e.g., weather, airports, airspace, terrain, obstacles).	
PA.I.D.R4	External pressures.	
PA.I.D.R5	Limitations of air traffic control (ATC) services.	
PA.I.D.R6	Improper fuel planning.	
Skills	The applicant demonstrates the ability to:	
PA.I.D.S1	Prepare, present and explain a cross-country flight plan assigned by the evaluator including a risk analysis based on real-time weather, to the first fuel stop.	
PA.I.D.S2	Apply pertinent information from appropriate and current aeronautical charts, chart supplements; NOTAMs relative to airport, runway and taxiway closures; and other flight publications.	
	Construction for the end signal of Education (NEO Sight elec-	
PA.I.D.S3	Create a navigation log and simulate filing a VFR flight plan.	

ACS coding system

The ACS assigns a unique code to each element of knowledge, risk management, & skill

PA = Private Pilot Airplane (applicable ACS)

I = Preflight Preparation (*Area of Operation*)

D = Cross-CountryFlight Planning(*Task*)

K4 = Elements of a
VFR Flight Plan
(Task Element)



Using ACS Codes

Current State



Computer Test Report

U.S. DEPARTMENT OF TRANSPORTATION Federal Aviation Administration

Airman Knowledge Test Report

NAME: John Doe

APPLICANT ID: 12345678 EXAM ID: 50010220140465201

EXAM: Private Pilot Airplane (PAR)

EXAM DATE: 01/02/2014 EXAM SITE: LAS72403

SCORE: 90 GRADE: PASS TAKE:

Learning statement codes listed below represent incorrectly answered questions. Learning statement codes and their associated statements can be found at www.faa.gov/training_testing/testing/airmen.

Reference material associated with the learning statement codes can be found in the appropriate knowledge test guide at www.faa.gov/training_testing/testing/airmen/test_guides.

A single code may represent more than one incorrect response.

PLT064 PLT141 PLT077 PLT161 PLT414

Future State



Computer Test Report

U.S. DEPARTMENT OF TRANSPORTATION Federal Aviation Administration

Airman Knowledge Test Report

NAME: John Doe

APPLICANT ID: 12345678 EXAM ID: 50010220140465201

EXAM: Private Pilot Airplane (PAR)

EXAM DATE: 01/02/2014 EXAM SITE: LAS72403

SCORE: 90 GRADE: PASS TAKE: 1

Airman certification codes listed below represent incorrectly answered questions. Airman certification codes and their associated statements can be found at www.faa.gov/training_testing/testing/airmen.

Reference material associated with the airman certification codes can be found in the appropriate airman certification standard at www.faa.gov/training_testing/airmen/test_guides.

A single code may represent more than one incorrect response.

PA.I.D.K4 PA.III.A.K3 PA.II.D.K2 PA.I.E.K2 PA.III.B.K4 PA.I.E.K1

Using ACS Codes

There is no one-to-one correlation between LSC (PLT) codes, which are anchored in a variety of reference documents, and ACS codes, which are unique to ACS task elements. It is thus not possible to provide a cross-reference, but instructors and evaluators can still benefit from the ACS coding system. Here's how:

- Use the Learning Statement Code Reference Guide to associate the missed knowledge PLT code(s) on the Airman Knowledge Test Report with a subject area. For example:
 - PLT003 Calculate aircraft performance – CG
- Perform a word search in the ACS, and use the results to retrain/retest the applicant's knowledge in the context of specific Tasks.

I. Preflight Preparation

Task	Task F. Performance and Limitations
References	FAA-H-8083-1, FAA-H-8083-2, FAA-H-8083-3, FAA-H-8083-25; POH/AFM
Objective	To determine that the applicant exhibits satisfactory knowledge, risk management, and skills associated with operating an aircraft safely within the parameters of its performance capabilities and limitations.
Knowledge	The applicant demonstrates understanding of:
PA.I.F.K1	Elements related to performance and limitations by explaining the use of charts, tables, and data to determine performance.
PA.I.F.K2	Factors affecting performance to include:
PA.I.F.K2a	a. Atmospheric conditions
PA.I.F.K2b	b. Pilot technique
PA.I.F.K2c	c. Aircraft condition
PA.I.F.K2d	d. Airport environment
PA.I.F.K2e	e. Loading
PA.I.F.K2f	f. Weight and balance
PA.I.F.K3	Aerodynamics.
Risk Management	The applicant demonstrates the ability to identify, assess and mitigate risks, encompassing:
PA.I.F.R1	Inaccurate use of manufacturer's performance charts, tables and data.
PA.I.F.R2	Exceeding aircraft limitations.
PA.I.F.R3	Possible differences between actual aircraft performance and published aircraft performance data.
Skills	The applicant demonstrates the ability to:
PA.I.F.S1	Compute the weight and balance, correct out-of-center of gravity (CG) loading errors and determine if the weight and balance remains within limits during all phases of flight.
PA.I.F.S2	Demonstrate use of the appropriate aircraft manufacturer's approved performance charts, tables and data.



What's Next for the ACS?

In development:

- Airline Transport Pilot (Airplane)
- Instructor (Airplane)
- Aircraft Mechanic Certificate with Airframe and/or Powerplant ratings

FAA & ACS Working Group members will jointly determine priority for development of ACS in additional categories/classes and certificates/ratings.



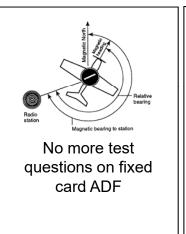


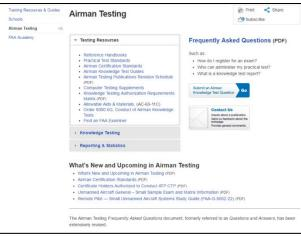
What's Next for the ACS?

Changes to Regulations, Policies, Procedures









Standards

Guidance

Test questions

Public data

Other Certificates / Ratings



Thanks to Aviation Community Partners!

Current and Past Aviation Community Participants

Florida State College

Jeppesen

CAE

Cessna Pilot Centers

King Schools Redbird Simulations **AOPA** CAPA Liberty University **RACCA** Airlines for America (A4A) **ERAU** Mary Schu Aviation Robert Stewart, CFI **ALPA** FAA AnywhereEducation Inc. NATA Savvy Aircraft Maintenance FedEx Express NAFI Satcom Direct (Mariellen Couppee) AABI Flight Safety International **NBAA** SAFE Aviation Research Training & Services **GAMA** Navy Technologies Sportys Academy ASA Gleim Oxford Flying Club UAA **ATEC** Florida Institute of Technology

Paul Alp, CFI

Polk State College



UND

Resources

- Airman Testing Web Page
 - http://www.faa.gov/training_testing/testing/
 - http://www.faa.gov/training_testing/testing/acs/
- FAASafety.gov ALC-449
 - www.faasafety.gov
- ACS Focus Team
 - 9-AVS-ACS-Focus-Team@FAA.gov
- Safety Alert for Operators 16010*
 - https://www.faa.gov/other visit/aviation industry/airline operators/airline safety/safo/all safos/
 - *We are developing an updated SAFO to replace SAFO 16010 expected publication summer 2017.